

## Training Module Four: Completing the TAC Request Application Form

TAC Application Module April, 2019 V2.0

All product names, model numbers or other manufacturer identifiers not attributed to GSMA are the property of their respective owners. ©GSMA Ltd 2019

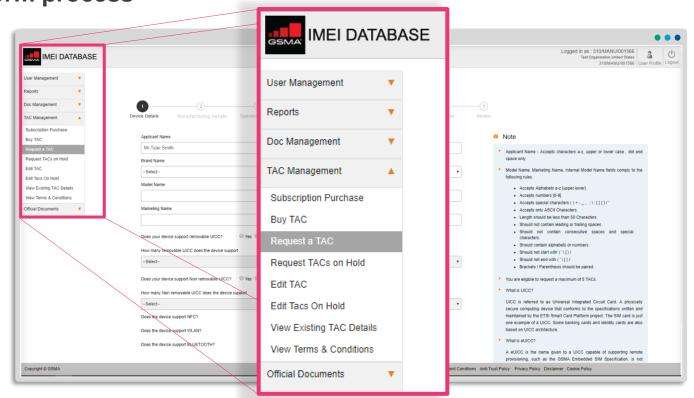


# Before applying for TAC, your company must be registered and have sufficient TAC credit






Select *Request a TAC* to begin the TAC Application Request Form process





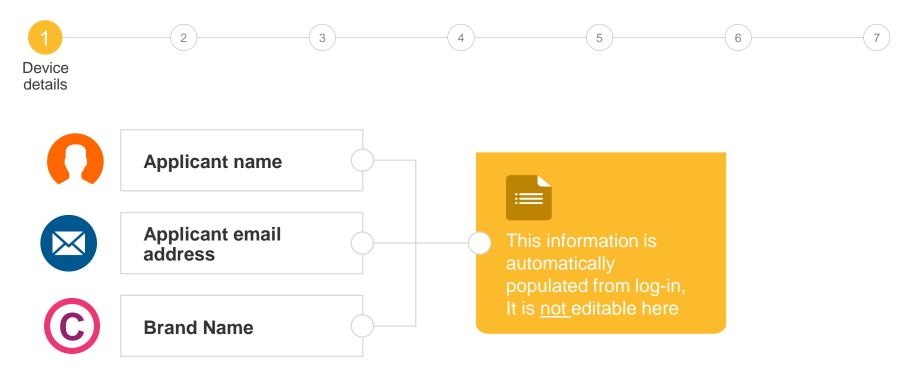
### Take great care completing the form with the details of the device that will use the TAC

#### The form has seven sections:





### Your details will already be there!





# Select the equipment type you require TAC for, from the dropdown



2

3

4 )

5

6

Device details













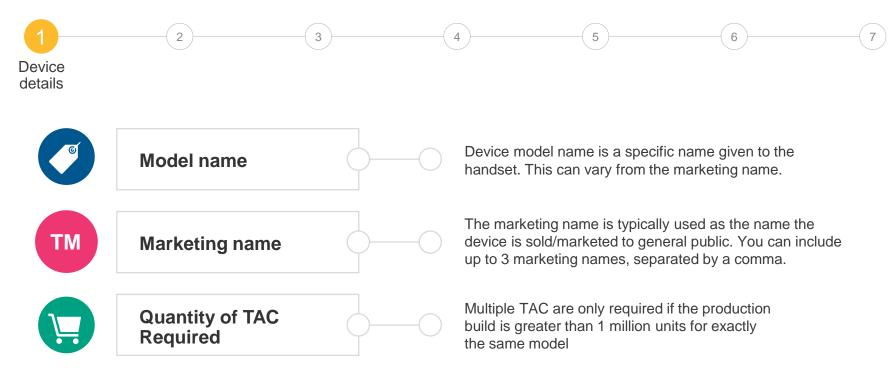








# There should be only one model name, but you may input up to three marketing names



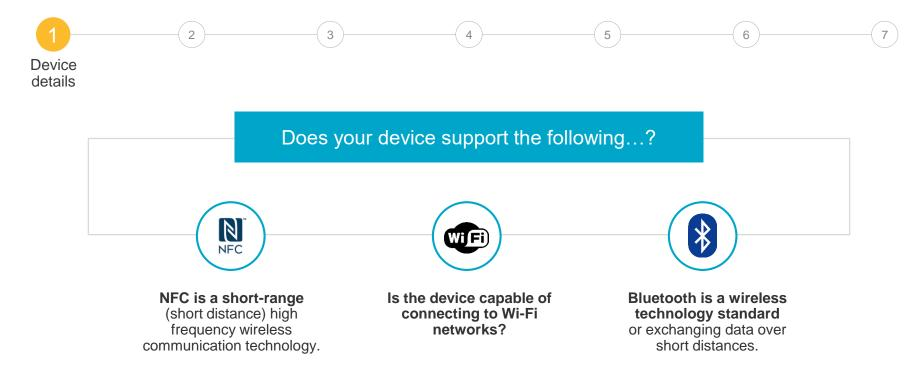


# Enter details of the types of sim cards that your device supports



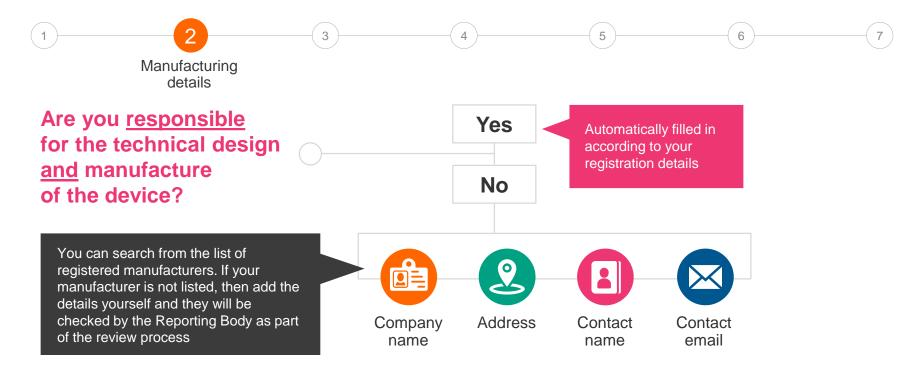


## Does your device support NFC, WLAN and/or Bluetooth?





### If you are not the original manufacture, then you will need to confirm the manufacturer's details





### Select only one operating system for your device, from the dropdown

3 5

#### Operating System



Android Phoenix Android Wear **RTOS** S30 Bada BlackBerry Sailfish CyanogenMod Symbian Firefox ThreadX iOS **TIZEN KaiOS UBUNTU** Windows Linux MAC OS Windows Phone Nucleus YunOS (Aliyun) Proprietary OS

None is automatically applied only when the device type Dongle, Modem or WLAN Router is selected.

If the OS that you are using is not listed please contact the **GSMA IMEI Database** Helpdesk

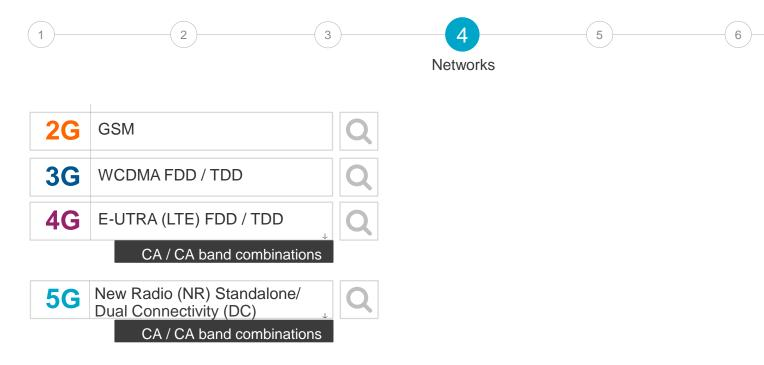


GSMA IMEI Db Helpdesk

+ 1 408 617 8959



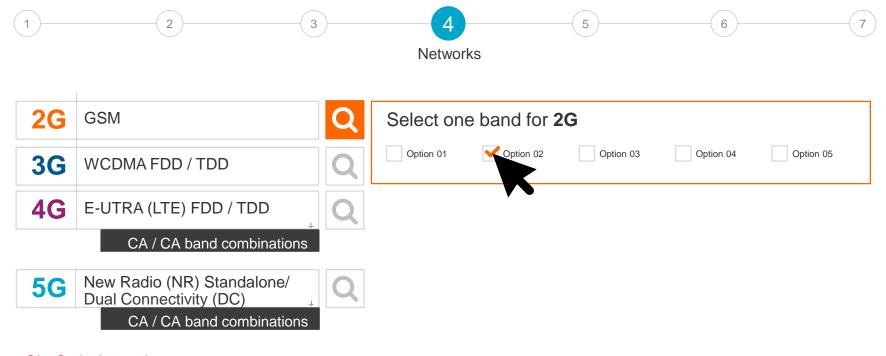
### Select the relevant network that applies to the device and carefully highlight all of the correct band(s)



CA = Carrier Aggregation



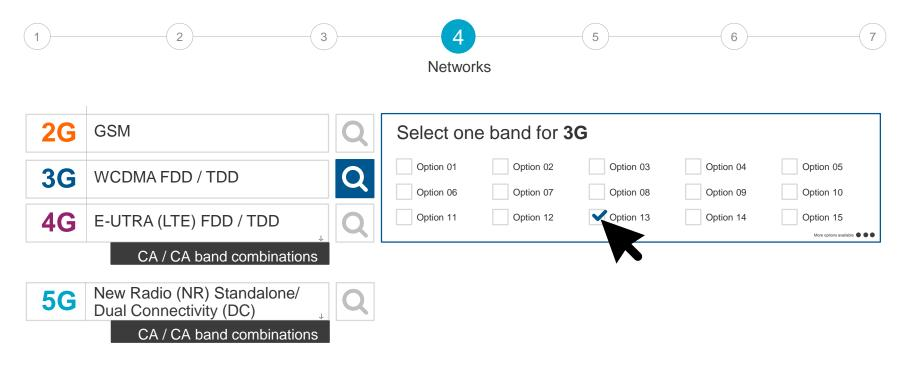
# Select the relevant network that applies to the device and carefully highlight all of the correct band(s)



CA = Carrier Aggregation



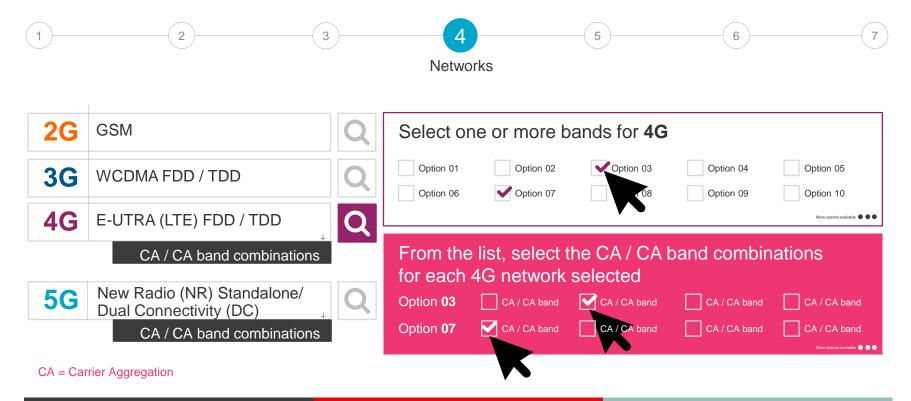
# Select the relevant network that applies to the device and carefully highlight all of the correct band(s)



CA = Carrier Aggregation

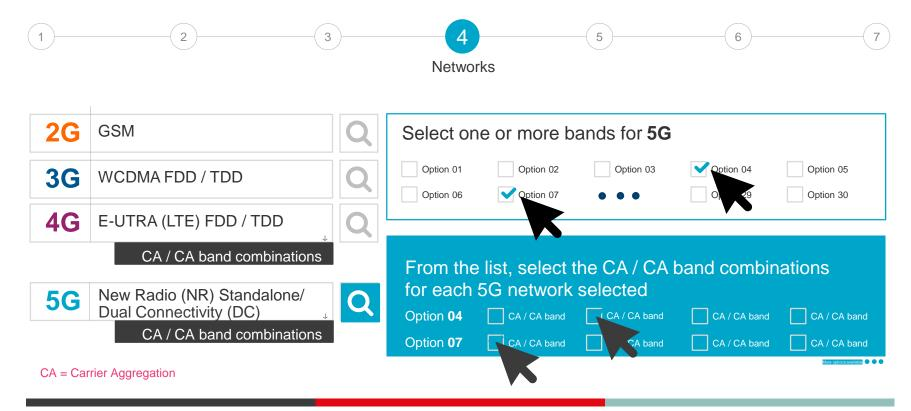


### Select the relevant network that applies to the device and carefully highlight all of the correct band(s)





# Select the relevant network that applies to the device and carefully highlight all of the correct band(s)





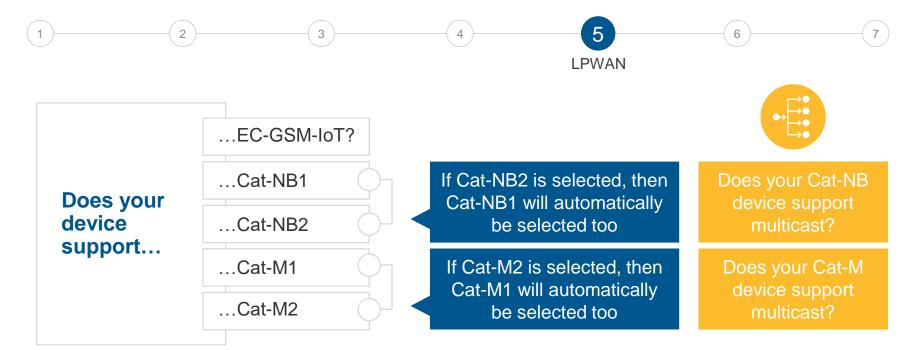
# Then select the additional radio interface(s) that your device supports







# When selecting the Low Power Wide Area Networks (LPWAN) indicate whether or not multicast applies





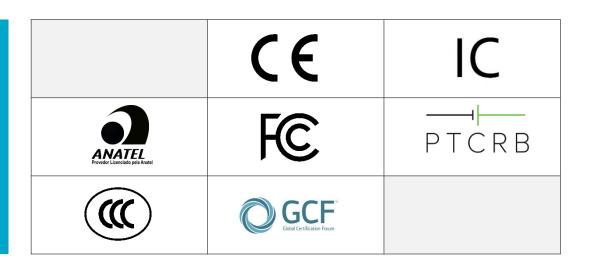
# Please select all of the device certification bodies that apply\*

1 2 3 4 5 6 7

Device Certification Bodies

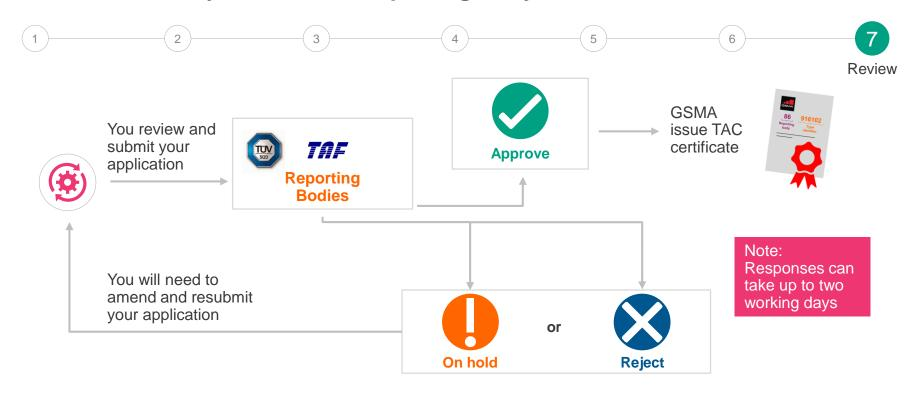


This information is helpful to customs, governments, and mobile network operators.






# Once you've reviewed and submitted, your application will be assessed by the relevant reporting body



# GSMA<sup>\*</sup>

# This document is the last of four TAC training modules









GSMA IMEI Db Helpdesk imeihelpdesk@gsma.com



GSMA IMEI Db Helpdesk +1 408 617 8959

